Metal-free synthesis of biarenes via photoextrusion in di(tri)arylphosphates

Hisham Qrareya,^{1,2} Lorenzo Meazza,² Stefano Protti,¹ Maurizio Fagnoni¹

¹Industrial Chemistry Department, Arab American University, 240 Jenin 13, Zababdeh, Palestine

²PhotoGreen Lab, Department of Chemistry, viale Taramelli 12, 27100 Pavia, Italy

Fax: +39 0382 987323; Tel: +39 0382 987198. E-mail: fagnoni@unipv.it

Table of Contents.

1. Experimental Details	p. S1
2. Fluorescence spectra of triaryl- and ethyl diarylphosphates	
examined in the present work.	p. S7
3. References.	p. S12
4. Copy of the ¹ H and ¹³ C NMR of compounds 1a-l, 2a, 2c-l, 3a-e, 4b-d.	p. S14

1. Experimental Details.

General

The starting materials, solvents (HPLC grade with the only exception of 2,2,2-trifluoroethanol. TFE, that was available in > 99% purity) and other chemicals used in the experiments were commercially available and used without further purification. ¹H and ¹³C NMR spectra were recorded on a 300 MHz spectrometer, chemical shifts were reported in ppm downfield from TMS, and the attributions were made on the basis of ¹H and ¹³C signals, as well as DEPT-135 experiments; chemical shifts are reported in ppm downfield from TMS. The reaction course was followed by means of TLC and GC analyses.

Synthesis of triaryl phosphates 1a-l. Compounds 1a-l have been prepared by following a known procedure. A suspension of the chosen phenol (4.03 mol) in toluene (30 mL) was vigorously mixed with NaOH 20% aq (1 mL) and benzyltriethylammonium chloride (0.13 mmol). The so obtained suspension was cooled down to 0 °C and then diphenylchlorophosphate (0.84 mL, 4.03 mmol, 1 equiv) was added dropwise. The reaction mixture was refluxed under stirring overnight and, after cooling to room temperature, washed with water (3×20 mL). The organic phase was dried over Na₂SO₄ and evaporated in vacuo and the crude residue purified by column chromatography (eluant: petroleum ether/ethyl acetate mixture).

4-Chlorophenyl diphenyl phosphate (1a). Deliquescent colorless solid, 87% yield. Spectroscopical data for compound 1a were in accordance with the literature data.²

Triphenylphosphate (1b). Colorless solid, mp = 43.4-45.5 °C, 88% yield. Spectroscopical data for compound **1b** were in accordance with the literature data.²

4-Methylphenyl diphenyl phosphate (**1c**). Oil, 84% yield. Spectroscopical data for compound **1c** were in accordance with the literature data.²

4-Isopropylphenyl diphenyl phosphate (**1d**). Oil, 87% yield. 1 H NMR (300 MHz, CDCl₃, δ): 1.23-1.26 (d, 6H, J = 7 Hz), 2.87-2.94 (qui, 1H, J = 7Hz), 7.18-7.29 (m, 11H), 7.35-7.40 (m, 3H). 13 C NMR (75 MHz, CDCl₃, δ): 23.9 (CH₃), 33.4 (CH), 119.7 (CH), 119.8 (CH), 125.2, 125.4 (CH), 127.6 (CH), 129.6, 129.7 (CH), 146.1, 150.3, 150.4. Anal. Calcd for C₂₁H₂₁O₄P: C, 68.47; H, 5.75. Found: C 68.6, H, 5.8.

4-tertButylphenyl diphenyl phosphate (**1e**). Oil, 85% yield ¹H NMR (300 MHz, CDCl₃, δ): 1.32 (s, 9H), 7.16-7.29 (m, 6H), 7.35-7.40 (m, 5H). ¹³C NMR (75 MHz, CDCl₃, δ): 31.3 (CH₃), 34.3, 119.3 (CH), 120.1 (CH), 125.4 (CH), 126.6 (CH), 129.7 (CH), 148.0, 148.4, 150.3, 150.5. Anal. Calcd for C₂₂H₂₃O₄P: C, 69.10; H, 6.06. Found: C 69.2, H, 5.9.

- **4-Methoxyphenyl diphenyl phosphate** (**1f**). Oil, 86% yield. Spectroscopical data for compound **1c** were in accordance with the literature data.²
- **4-Phenoxyphenyl diphenyl phosphate** (**1g**). Oil, 45% yield. ¹H NMR (300 MHz, CDCl₃, δ): 6.99-7.02 (m, 4H), 7.13-7.15 (m, 1H), 7.21-7.29 (m, 8H), 7.34-7.41 (m, 6H). ¹³C NMR (75 MHz, CDCl₃, δ): 118.6 (CH), 119.9 (CH), 120.4 (CH), 121.2 (CH), 121.3 (CH), 123.4 (CH), 125.5 (CH), 129.8 (CH), 145.7, 150.3, 150.4, 154.5, 157.0. Anal. Calcd for C₂₄H₁₉O₅P: C, 68.90; H, 4.58. Found: C 69.0, H, 4.6.
- **4-Cyanophenyl diphenyl phosphate** (**1h**). Colorless solid, 45% yield. mp = 59.3-60.5 °C $^{-1}$ H NMR (CDCl₃, δ): 7.24-7.28 (m, 6H), 7.40-7.42 (m, 6H), 7.67-7.70 (d, 2H, J = 8.5 Hz). 13 C NMR (CDCl₃, δ): 109.5, 117.9, 119.8 (CH), 119.9 (CH), 121.0 (CH), 121.1 (CH), 125.9 (CH), 129.9 (CH). 134.1 (CH), 150.0, 150.1, 153.4. Anal. Calcd for C₁₉H₁₄NO₄P: C, 64.96; H, 4.02; N, 3.99. Found: C 65.0, H, 4.2; N, 3.8,
- **3-Methoxyphenyl diphenyl phosphate** (1i). Oil, 64% yield. Spectroscopical data for compound 1i were in accordance with the literature data.³
- **3,5-Dimethylphenyl diphenyl phosphate (1j)**. Oil, 61% yield. ¹H NMR (300 MHz, CDCl₃, δ): 2.31 (s, 6H), 6.87 (s, 2H), 7.17-7.33 (m, 6H), 7.35-7.40 (m, 5H). ¹³C NMR (CDCl₃, δ): 21.1 (CH₃), 117.5 (CH), 120.0 (CH), 120.1 (CH), 125.4 (CH), 127.1, 129.7 (CH), 139.6, 150.1, 150.4. Anal. Calcd for C₂₀H₁₉O₄P: C, 67.79; H, 5.40. Found: C 67.6, H, 5.2.
- **1,3,5-Trimethylphenyl diphenyl phosphate** (**1k**). Oil, 57% yield. 1 H NMR (300 MHz, CDCl₃, δ): 2.08 (s, 3H), 2.25 (s, 3H), 2.28 (s, 3H), 6.86 (s, 1H), 7.04 (s, 1H), 7.18-7.23 (m, 6H), 7.25-7.40 (m, 4H). 13 C NMR (CDCl₃, δ): 11.8 (CH₃), 19.9 (CH₃), 20.8 (CH₃), 117.8 (CH), 120.1 (CH), 124.5, 125.4 (CH), 127.7 (CH), 129.7 (CH), 136.0, 138.4, 148.6, 150.6. Anal. Calcd for C₂₁H₂₁O₄P: C, 68.47; H, 5.75. Found: C 68.6, H, 5.7.
- **4-Chloro-3,5-dimethylphenyl diphenyl phosphate** (**11).** Oil, 78% yield. 2.37 (s, 6H), 6.99 (s, 2H), 7.25-7.28 (m, 6H), 7.36-7.41 (m, 4H). ¹³C NMR (CDCl₃, δ): 20.7 (CH₃), 119.7 (CH), 120.0 (CH), 125.6 (CH), 129.8 (CH), 137.3, 137.8, 147.8, 150.3. Anal. Calcd for C₂₀H₁₈ClO₄P: C, 61.79; H, 4.67. Found: C 61.6, H, 4.5.

Synthesis of diaryl ethyl phosphates 3a-e. The synthesis of compounds **3a-e** has been carried out by following a reported procedure.⁴ The chosen phenol (8 mmol) was added in small portion to a stirred suspension of NaH 60% (8 mmol) in dry THF. The resulting mixture was stirred, then dichloroethylphosphate (4 mmol) was added dropwise. The resulting mixture was stirred until the complete consumption of the starting phenol, then the solvent was evaporated in vacuo, the

residue was dissolved in ether (20 mL) and washed with NaOH 5% aq (20 mL). The organic phase was thus washed with brine (2×20 mL), water (2×20 mL), dried over Na₂SO₄ and evaporated. The crude product was finally purified by column chromatography (eluant: petroleum ether/ethyl acetate mixture).

Ethyl bis(4-methoxyphenyl)phosphate (3a). Oil, 77% yield. Spectroscopical data for compound **3a** were in accordance with the literature data.⁵

Ethyl bis(**4-phenoxyphenyl**)**phosphate** (**3b**). Oil, 51% yield. ¹H NMR (300 MHz, CDCl₃, δ): 1.39-1.44 (t, 3H, J = 7 Hz), 4.32-4.37 (qui, 2H, J = 7 Hz), 6.99-7.03 (m, 8H), 7.20-7.25 (m, 6H), 7.33-7.38 (m, 4H). ¹³C NMR (CDCl₃, δ): 16.0 (CH₃), 65.5 (CH₂), 118.6 (CH), 119.9 (CH), 121.1 (CH), 123.3 (CH), 129.7 (CH), 145.9, 154.3, 157.1. Anal. Calcd for C₂₆H₂₃O₆P: C, 67.53; H, 5.01. Found: C 67.6, H, 4.8.

Ethyl bis(4-tert-butylphenyl)phosphate (3c). Deliquescent solid, 84% yield. Spectroscopical data for compound **3b** were in accordance with the literature data.⁶

Ethyl bis(**3-methoxyphenyl)phosphate** (**3d**). Oil, 75% yield. ¹H NMR (300 MHz, CDCl₃, δ): 1.37-1.45 (t, 3H, J = 7Hz), 3.81 (s, 6H), 4.30-4.35 (qui, 2H, J = 7 Hz), 6.74-6.80 (m, 3H), 6.90-6.95 (m, 2H), 7.22-7.28 (t, 3H, J = 8 Hz). ¹³C NMR (CDCl₃, δ): 16.0 (CH₃), 55.3 (CH₃), 65.4 (CH₂), 106.0 (CH), 111.0 (CH), 112.1 (CH), 130.0 (CH), 151.3, 156.6. Anal. Calcd for C₁₆H₁₉O₆P: C, 56.81; H, 5.66. Found: C 57.0, H, 5.5.

Ethyl bis(2,3,5-trimethylphenyl)phosphate (3e). Oil, 48% yield. ¹H NMR (300 MHz, CDCl₃, δ): 1.34-1.37 (t, 3H, J = 7 Hz), 2.12 (s, 3H), 2.25 (s, 3H), 2.27 (s, 3H), 4.31-4.35 (qui, 2H, J = 7 Hz), 6.83 (s, 1H), 7.01 (s, 1H). ¹³C NMR (CDCl₃, δ): 11.8 (CH₃), 16.0 (CH₃), 19.9 (CH₃), 20.7 (CH₃), 65.1 (CH₂), 117.9 (CH), 124.5, 127.3 (CH), 135.8, 138.2, 148.9. Anal. Calcd for C₂₀H₂₇O₄P: C, 66.28; H, 7.51. Found: C 66.2, H, 7.4.

General procedure for the preparation of biaryls 2 and 4. A solution of the chosen triarylphosphate 1 or of the ethyl-diaryl-phosphate 3 (0.02 M) in a CF₃CH₂OH/Acetone 4:1 mixture (10 mL) was argon saturated, then irradiated by means of a multilamp reactor equipped with 10 phosphor coated Hg lamps (15 W, $\lambda_{em} = 310$ nm) for 24 hours. The photolyzed solution was then evaporated and the residue purified via column chromatography (eluant: petroleum ether/ethyl acetate mixture).

4-Chlorobiphenyl (**2a**). From 72 mg (0.2 mmol) of **1a** in 10 mL of CF₃CH₂OH/Acetone 4:1. Purification by column chromatography (eluant: petroleum ether-ethyl acetate 95:5) afforded **2a** (29 mg, colorless solid, 67% yield). Spectroscopical data of **2a** were in accordance with the literature.⁷

- **Biphenyl** (**2b**). From 65 mg (0.2 mmol) of **1b** in 10 mL of CF₃CH₂OH-Acetone 4-1 mixture. Purification by column chromatography (eluant: petroleum ether) gave **2a** (21 mg, colorless solid, 67% yield). Spectroscopical data of **2b** were in accordance with the literature data⁸ and with the NMR spectra of a commercially available sample.
- **4-Methylbiphenyl** (**2c**). From 68 mg (0.2 mmol) of **1c** in 10 mL of CF₃CH₂OH/Acetone 4:1 mixture. Purification by column chromatography (eluant: petroleum ether-ethyl acetate 95:5) afforded **2c** (23 mg, colorless solid, 67% yield). Spectroscopical data of **2c** were in accordance with the literature.⁸
- **4-Isopropylbiphenyl** (**2d**). From 73.6 mg (0.2 mmol) of **1d** in 10 mL of CF₃CH₂OH/Acetone 4:1 mixture. Purification by column chromatography (eluant: petroleum ether) afforded **2d** (21.5 mg, oil, 55% yield). Spectroscopical data of **2c** were in accordance with the literature data.⁹
- **4-tertButylbiphenyl** (**2e**). From 76.5 mg (0.2 mmol) of **1e** in 10 mL of CF₃CH₂OH/Acetone 4:1 mixture. Purification by column chromatography (eluant: petroleum ether) gave **2e** (35 mg, colorless solid, 83% yield). Spectroscopical data of **2e** were in accordance with the literature. ¹⁰
- **4-Methoxybiphenyl** (**2f**). From 71 mg (0.2 mmol) of **1f** in 10 mL of CF₃CH₂OH/Acetone 4:1 mixture. Purification by column chromatography (eluant: petroleum ether:ethyl acetate 9:1) yielded **2f** (10.5 mg, colorless solid, 28% yield). Spectroscopical data of **2f** were in accordance with the literature.¹⁰
- **4-Phenoxybiphenyl** (**2g**). From 83.7 mg (0.2 mmol) of **1g** in 10 mL of CF₃CH₂OH/Acetone 4:1 mixture. Purification by column chromatography (eluant: petroleum ether: ethyl acetate 9:1) afforded **2g** (23 mg, colorless solid, 47 % yield). Spectroscopical data of **2g** were in accordance with the literature.¹¹
- **3-Methoxybiphenyl** (**2i**). From 71 mg (0.2 mmol) of **1i** in 10 mL of CF₃CH₂OH/Acetone 4:1 mixture. Purification by column chromatography (eluant: petroleum ether:ethyl acetate 9:1) gave **2f** (19 mg, colorless solid, 43% yield). Spectroscopical data of **2i** were in accordance with the literature.¹²
- **3,5-Dimethylbiphenyl** (**2j**). From 71 mg (0.2 mmol) of **1j** in 10 mL of CF₃CH₂OH/Acetone 4:1 mixture. Purification by column chromatography (eluant: petroleum ether:ethyl acetate 9:1) afforded **2j** (10 mg, colorless solid, 50% yield). Spectroscopical data of **2j** were in accordance with the literature.¹²
- **2,3,5-Trimethylbiphenyl** (**2k**). From 73.7 mg (0.2 mmol) of **1k** in 10 mL of CF₃CH₂OH/Acetone 4:1 mixture. Purification by column chromatography (eluant: petroleum ether:ethyl acetate 9:1) gave **2k** (25 mg, colorless solid, 64% yield). Spectroscopical data of **2k** were in accordance with the literature. Spectroscopical data for compound **2k** were in accordance with the literature data.¹³

- **3,5-Dimethyl-4-chlorobiphenyl** (**2l**). From 78 mg (0.2 mmol) of **1l** in 10 mL of CF₃CH₂OH/Acetone 4:1 mixture. Purification by column chromatography (eluant: petroleum ether:ethyl acetate 9:1) afforded **2l** (27 mg, colorless oil, 62% yield). Spectroscopical data of **2l** were in accordance with the literature.¹⁴
- **4,4'-dimethoxybiphenyl** (**4a**). From 67.7 mg (0.2 mmol) of **3a** in 10 mL of CF₃CH₂OH/Acetone 4:1 mixture. Purification by column chromatography (eluant: petroleum ether:ethyl acetate 9:1) gave **4a** (33.4 mg, colorless solid, 78% yield). Spectroscopical data of **4a** were in accordance with the literature¹⁵ and with the NMR spectra of a commercially available sample.
- **4,4'-Phenoxybiphenyl** (**4b**). From 92.5 mg (0.2 mmol) of **3b** in 10 mL of CF₃CH₂OH/Acetone 4:1 mixture. Purification by column chromatography (eluant: petroleum ether:ethyl acetate 9:1) afforded **4b** (46 mg, colorless solid, 68% yield). Spectroscopical data of **4b** were in accordance with the literature.¹⁶
- **4,4'-Diterbutylbiphenyl** (**4c**). From 78.1 mg (0.2 mmol) of **3c** in 10 mL of CF₃CH₂OH/Acetone 4:1 mixture. Purification by column chromatography (eluant: petroleum ether:ethyl acetate 9:1) yielded **4c** (36.2 mg, colorless solid, 68% yield). Spectroscopical data of **4c** were in accordance with the literature.¹⁷
- **3,3'-Phenoxybiphenyl** (**4d**). From 67.7 mg (0.2 mmol) of **3d** in 10 mL of CF₃CH₂OH/Acetone 4:1 mixture. Purification by column chromatography (eluant: petroleum ether:ethyl acetate 9:1) afforded **4d** (21 mg, colorless solid, 49% yield). Spectroscopical data of **4d** were in accordance with the literature.¹⁸

2. Fluorescence spectra of selected triaryl- and ethyl diarylphosphates examined in the present work.

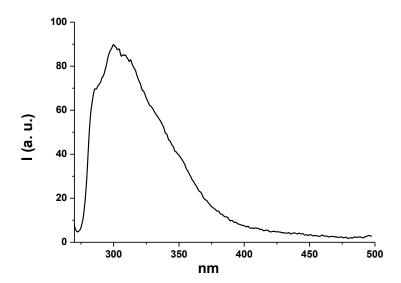


Figure S1. Emission spectrum of 1a in MeOH.

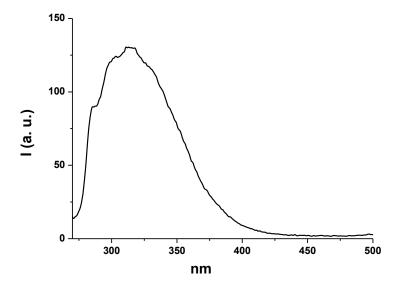


Figure S2. Emission spectrum of 1b in MeOH.

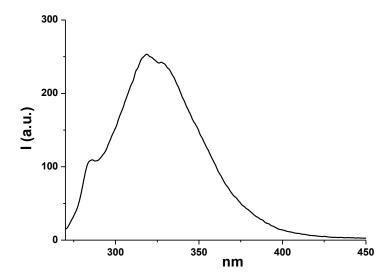


Figure S3. Emission spectrum of 1e in MeOH.

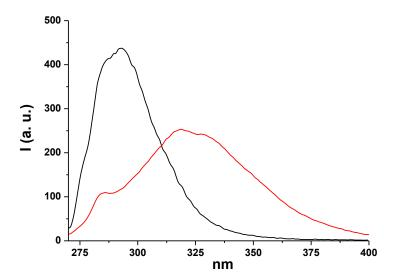


Figure S4. Emission spectrum of 1e (black) and diethyl-4-tertbutylphenylphosphate (red) in MeOH.

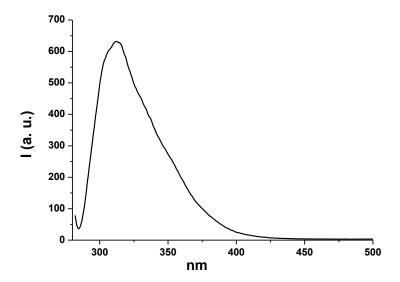


Figure S5. Emission spectrum of 1f in MeOH.

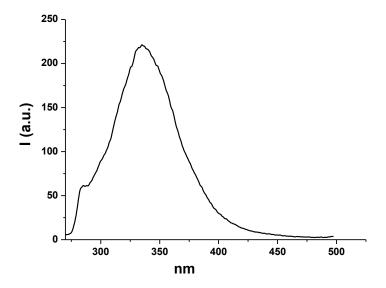


Figure S6. Emission spectrum of 1h in MeOH.

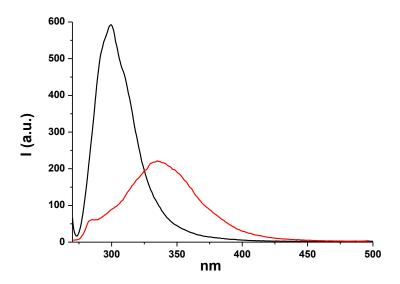


Figure S7. Emission spectrum of 1h (red) and of diethyl-p-cyanophenylphosphate (black) in MeOH.

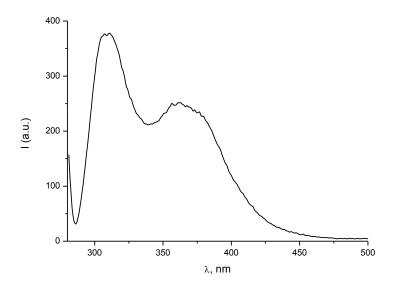


Figure S8. Emission spectrum of 4a in MeOH

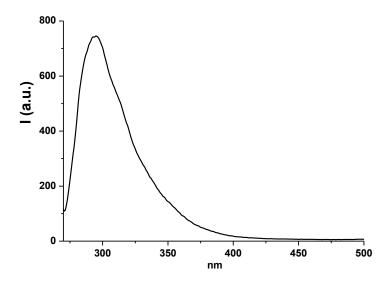


Figure S9. Emission spectrum of 4c in MeOH

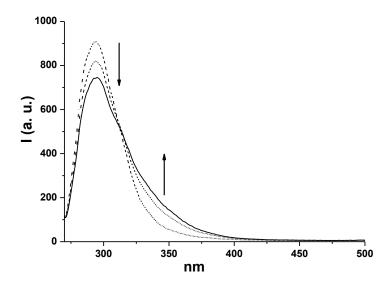


Figure S10. Emission spectrum of **4c** in MeOH (continuous line) and in the presence of increasing amount of 2,2,2-trifluoroethanol (up to $20\% \text{ }_{\text{V/V}}$, dotted line)

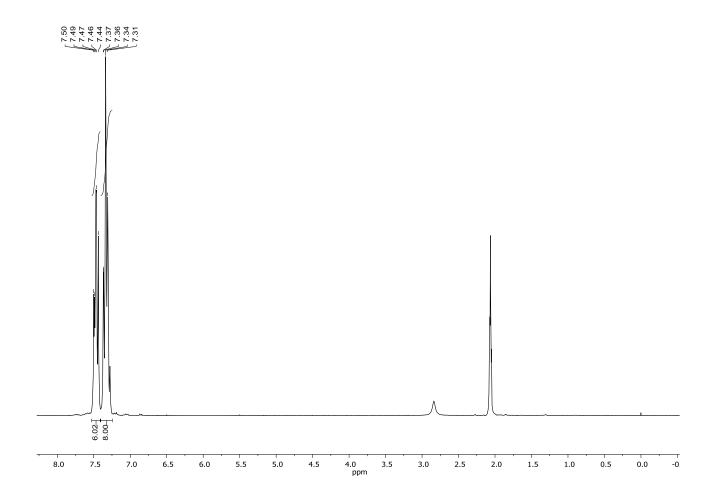
3. References.

- 1. Genkina, G. K.; Shipov, A. E.; Mastryukova, T. A.; Kabachnik, M. I. *Russian J. Gen. Chem.*, **1996**, *66*, 1742–1744.
- 2. Ying, J.; Gao, Q.; Wu, X.-F. *Chem Asian J.* **2020**, *15*, 1540–1543. DOI: 10.1002/asia.202000154
- 3. Jones, S.; Selitsianos, D.; Thompson, K. J.; Toms, S. M. *J. Org. Chem.* **2003**, *68*, 5211–5216. DOI: 10.1021/jo034331g
- 4. Bruice, T. C.; Blaskd, A.; Petyak, M. E. *J. Am. Chem. Soc.* **1995**, *117*, 12064–12069. DOI: 10.1021/ja00154a005.
- 5. Dhawan, B.; Redmore, D. J. Org. Chem. 1986, 51, 179–183. DOI: 10.1021/jo00352a010.
- 6. Szabó, T.; Hirsch, E.; Tóth, T.; Müller, J.; Riethmüller, E.; Balogh, G. T.; Huszthy, P. *Tetrahedron Asymm.* **2015**, *26*, 650–656. DOI: 10.1016/j.tetasy.2015.04.015
- 7. Baia, L.; Wang, J.-X. Adv. Synth. Catal. 2008, 350, 315–320. DOI:10.1002/adsc.200700361.
- 8. Bandari, R.; Höche, T.; Prager, A.; Dirnberger, K.; Buchmeiser, M. R. *Chem. Eur. J.* **2010**, *16*, 4650–4658. DOI: 10.1002/chem.200902654.
- 9. Lohre, C.; Dröge, T.; Wang, C.; Glorius, F. *Chem. Eur. J.* **2011,** *17*, 6052–6055. DOI: 10.1002/chem.201100909.
- 10. Qrareya, H.; Raviola, C.; Protti,S.; Fagnoni, M.; Albini, A. *J. Org. Chem.* **2013**, 78, 6016–6024. DOI: 10.1021/jo4007046.
- 11. McKinley, N. F.; O'Shea, D. F. J. Org. Chem. 2004, 69, 5087–5092. DOI: 10.1021/jo4007046.
- 12. Chen, Q.; Wu, S.; Yan, S.; Li, C.; Abduhulam, H.; Shi, Y.; Dang, Y.; Cao, C. *ACS Catal.* **2020**, *10*, 8168–8176. DOI: 10.1021/acscatal.0c01462.
- 13. Kuninobu, Y.; Nishi, M.; Kawata, A.; Takata, H.; Hanatani, Y.; Yudha, S.; Iwai, A.; Takai, K. *J. Org. Chem.* **2010**, *75*, 334–341. DOI: 10.1021/jo902072q.
- 14. Zhang, Y.; Zhang, R.; Ni, C.; Zhang, X.; Li, Y.; Lu, Q.; Zhao, Y.; Han, F.; Zeng, Y.; Liu, G. *Tetrahedron Lett.* **2020**, *61*, 151541. DOI: 10.1016/j.tetlet.2019.151541.
- 15. Cepanec, I.; Litvić, M.; Udiković, J.; Pogorelić, I.; Lovric, M. *Tetrahedron* **2007**, *63*, 5614–5621. DOI: 10.1016/j.tet.2007.04.016
- Qu, X.; Li, T.; Zhu, Y.; Sun, P.; Yang, H.; Mao, J. Org. Biomol. Chem. 2011, 9, 5043–5046,
 DOI: 10.1039/C10B05155E.
- 17. Cheng, J.; Tang, L.; Xu, J. *Adv. Synth. Catal.* **2010**, *352*, 3275–3286. DOI: 10.1002/adsc.201000475.

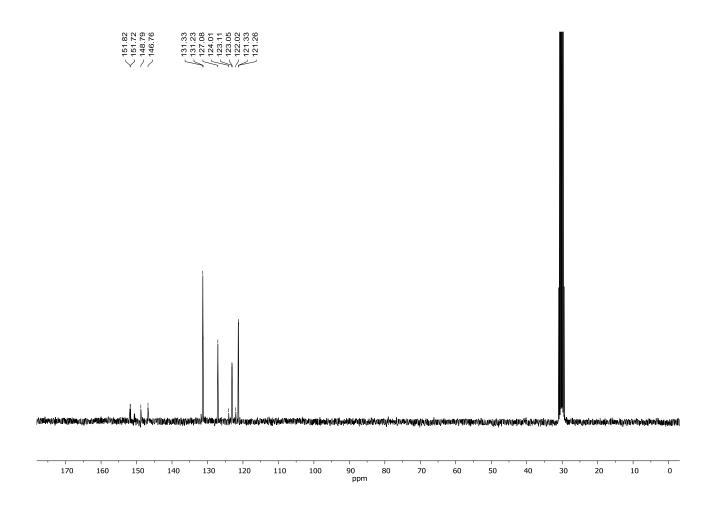
18. Cahiez, G.; Chaboche, C.; Mahuteau-Betzer, F.; Ahr, M. *Org. Lett.* **2005**, *7*, 1943-1946. DOI: 10.1021/ol050340v.

4. Copy of the ¹H and ¹³C NMR of compounds 1a-l, 2a, 2c-l, 3a-e, 4b-d.


4-Chlorophenyl diphenyl phosphate (1a). (¹H NMR 300 MHz, CD₃COCD₃)



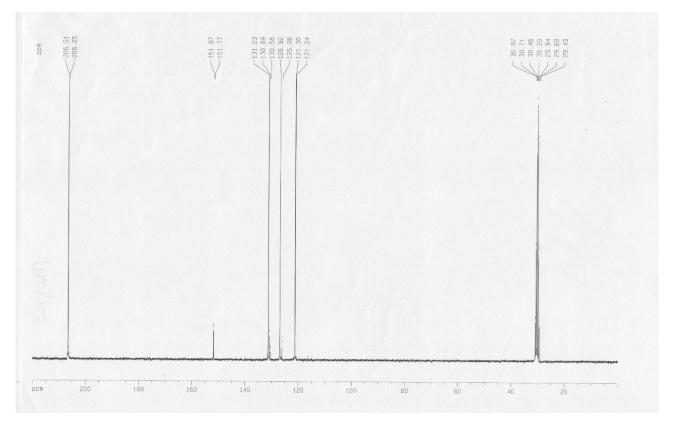
4-chlorophenyl diphenyl phosphate (1a). (13C NMR 75 MHz, CD₃COCD₃)



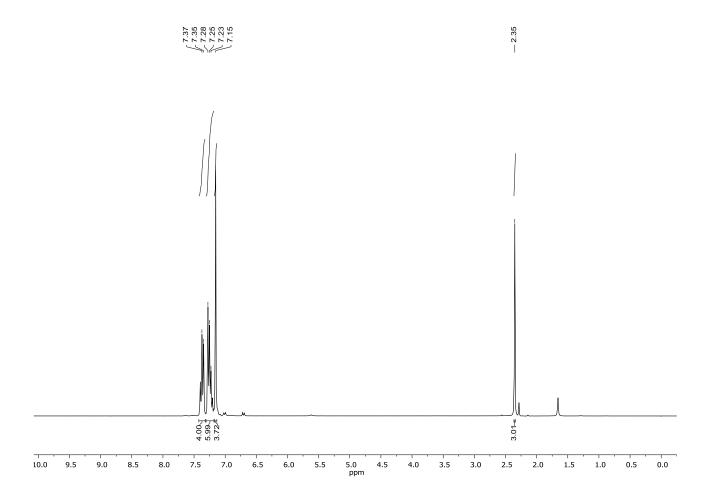
Triphenyl phosphate (1b). (¹H NMR 300 MHz, CD₃COCD₃)



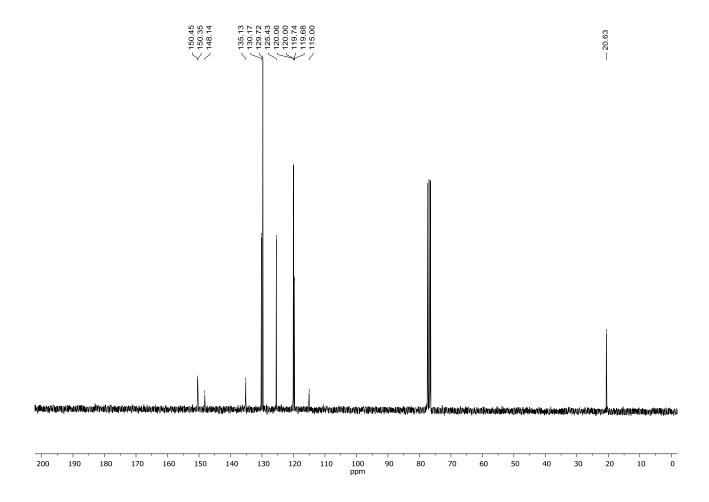
Triphenyl phosphate (1b). (¹³C NMR 75 MHz, CD₃COCD₃)



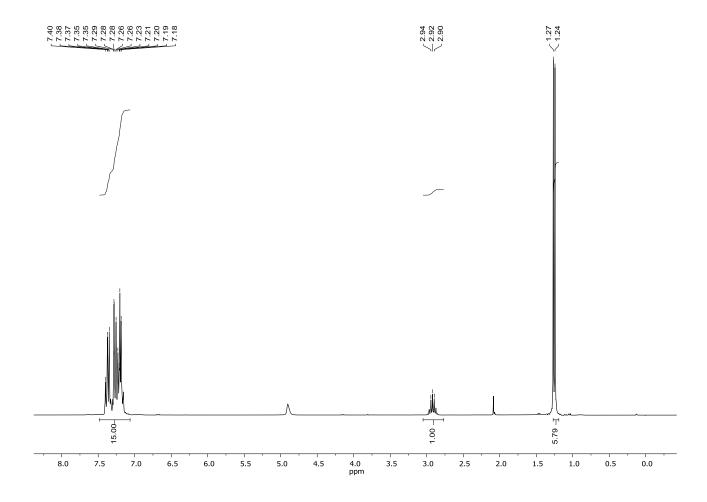
4-Methylphenyl diphenyl phosphate (1c). (¹H NMR 300 MHz, CD₃COCD₃)



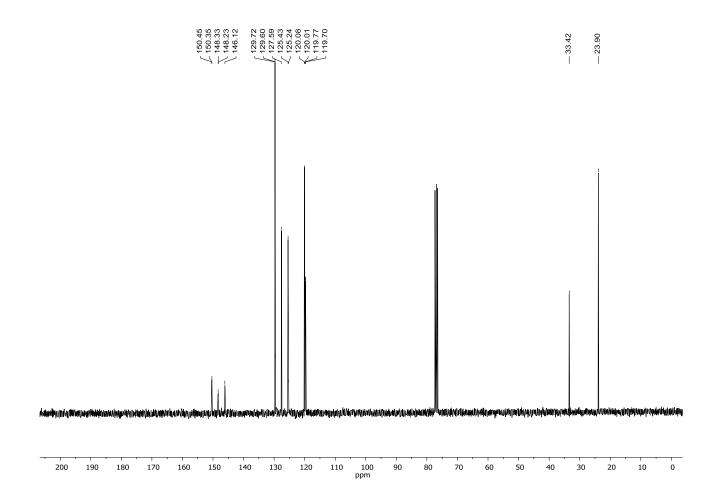
4-Methylphenyl diphenyl phosphate (1c). (¹³C NMR 75 MHz, CD₃COCD₃)



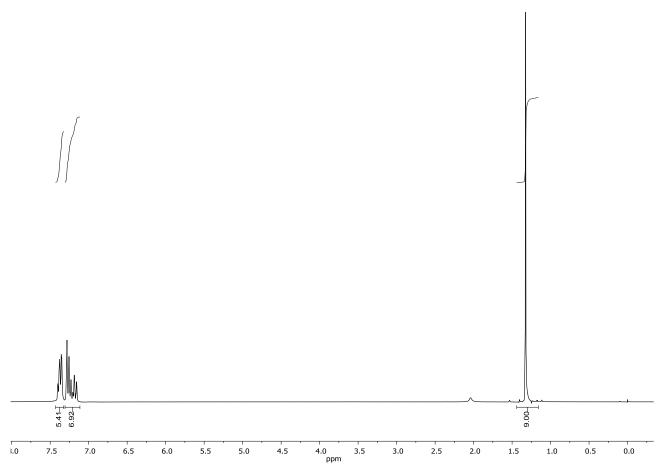
4-Isopropylphenyl diphenyl phosphate (1d). (¹H NMR 300 MHz, CDCl₃)



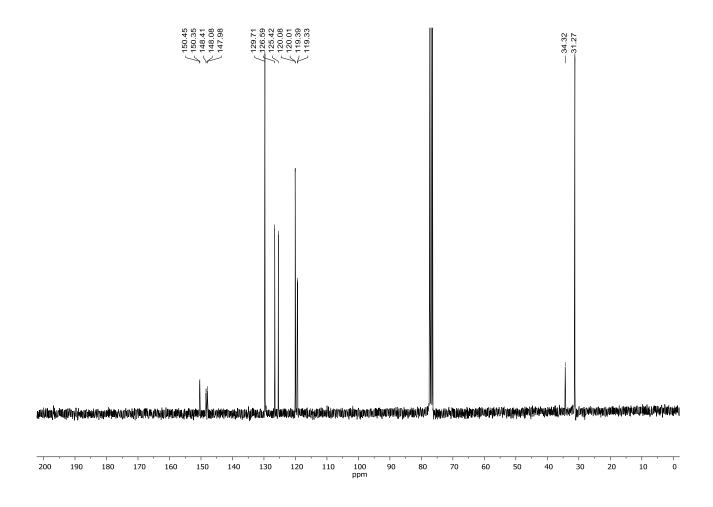
4-Isopropylphenyl diphenyl phosphate (1d). (¹³C NMR 75 MHz, CDCl₃)



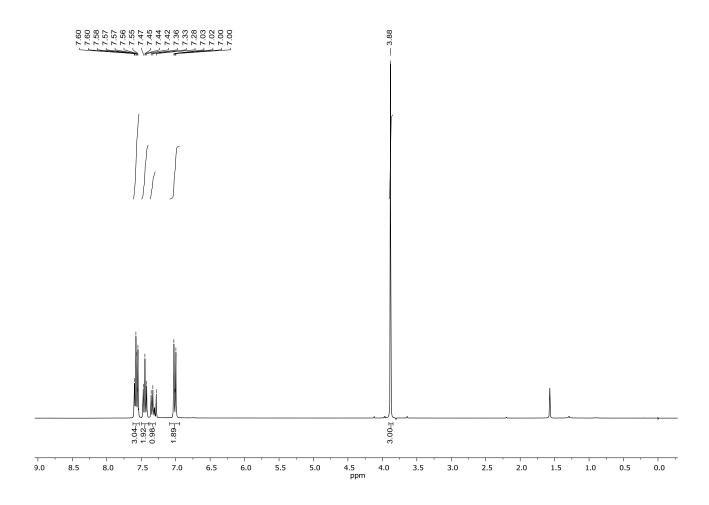
4-*tert***Butyl-phenyl diphenyl phosphate (1e)**. (¹H NMR 300 MHz, CDCl₃)



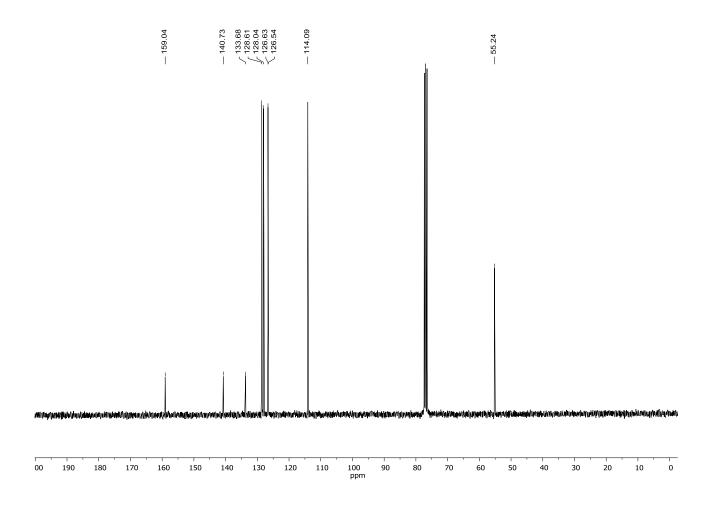
4-*tert***Butyl-phenyl diphenyl phosphate (1e)**. (¹³C NMR 75 MHz, CDCl₃).



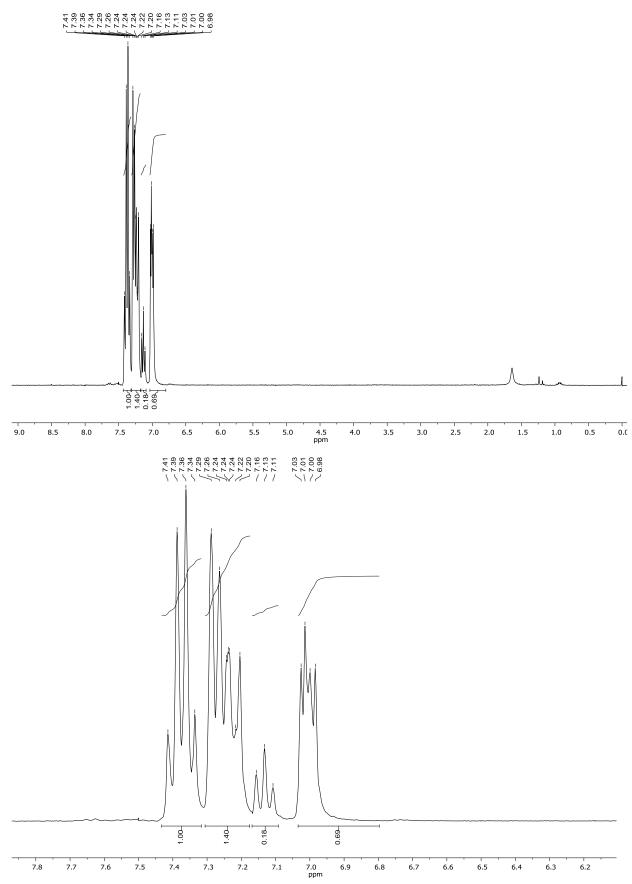
4-Methoxyphenyl diphenyl phosphate (1f). (¹H NMR 300 MHz, CDCl₃)



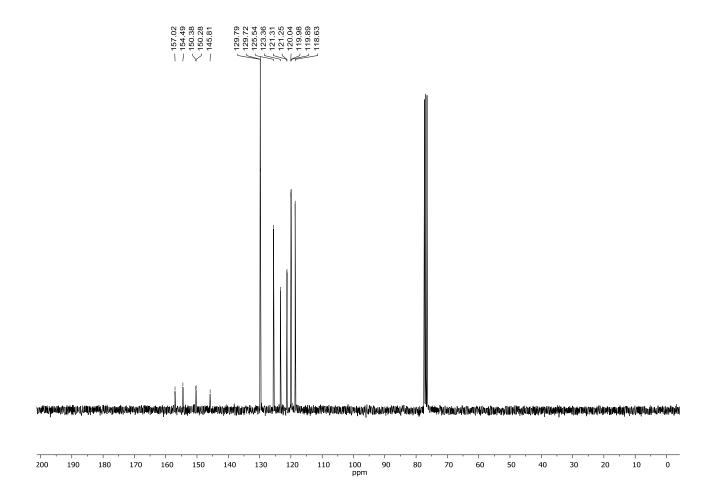
4-Methoxyphenyl diphenyl phosphate (1f). (¹³C NMR 75 MHz, CDCl₃)



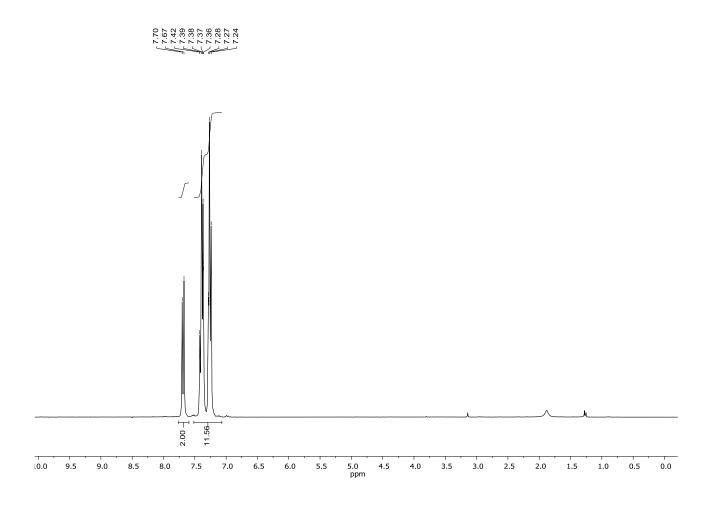
4-Phenoxy-phenyl diphenyl phosphate (1g). (¹H NMR 300 MHz, CDCl₃)



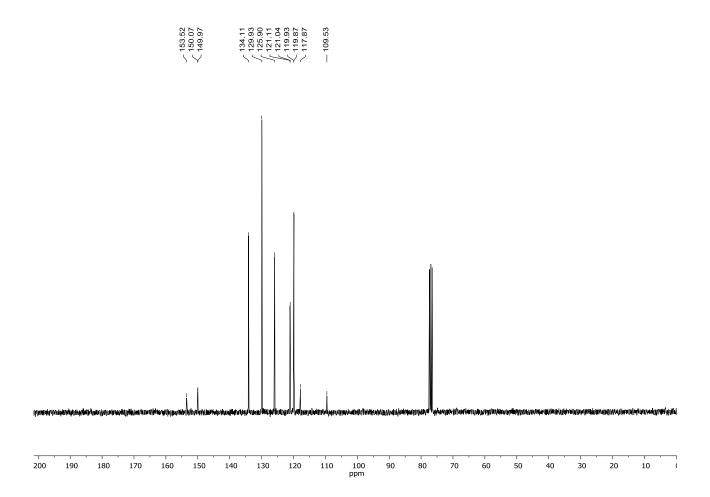
4-Phenoxy-phenyl diphenyl phosphate (1g). (13C NMR 75 MHz, CDCl₃)



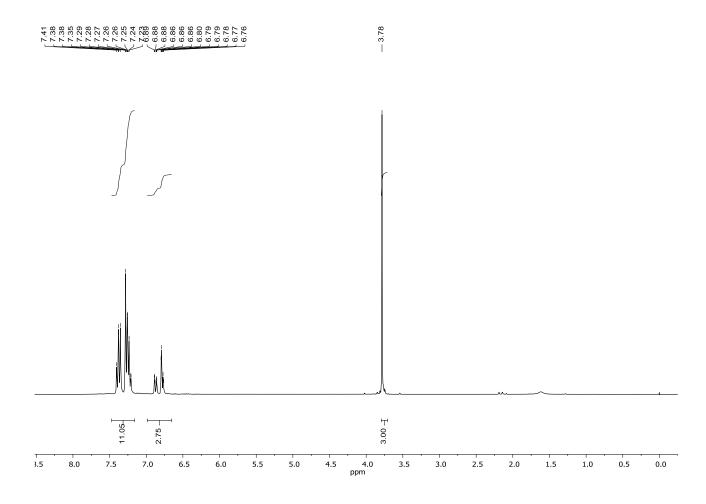
4-Cyanophenyl diphenyl phosphate (1h). (¹H NMR 300 MHz, CDCl₃)



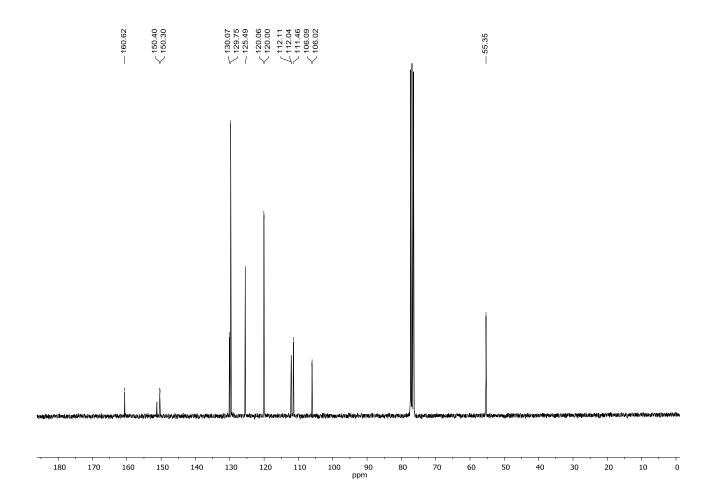
4-Cyanophenyl diphenyl phosphate (1h). (¹³C NMR 75 MHz, CDCl₃)



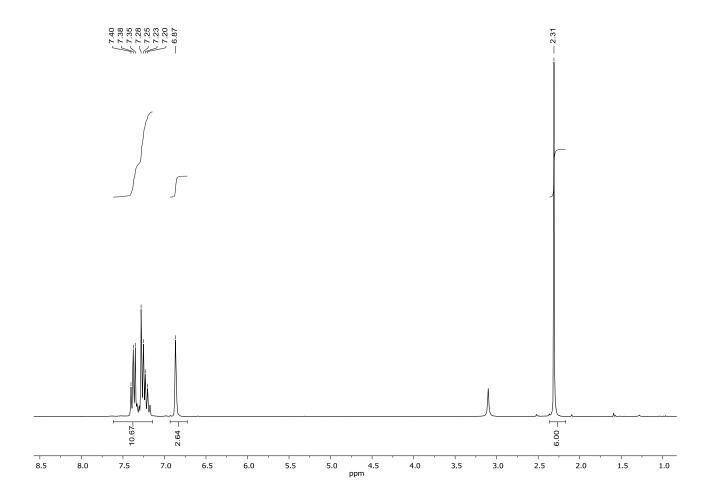
3-Methoxyphenyl diphenyl phosphate (1i). (¹H NMR 300 MHz, CDCl₃)



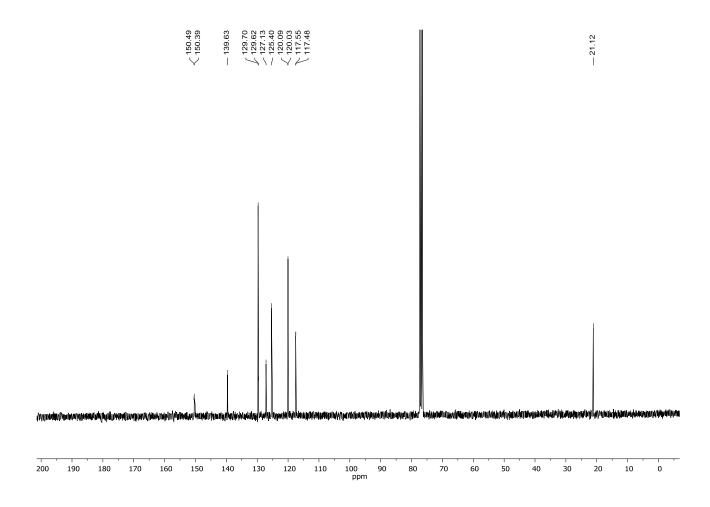
3-Methoxyphenyl diphenyl phosphate (1i). (¹³C NMR 75 MHz, CDCl₃)



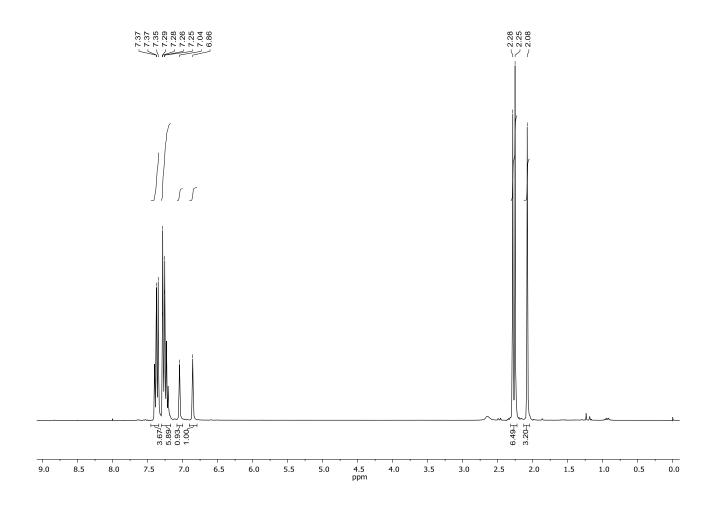
3,5-Dimethylphenyl diphenyl phosphate (1j). (¹H NMR 300 MHz, CDCl₃)



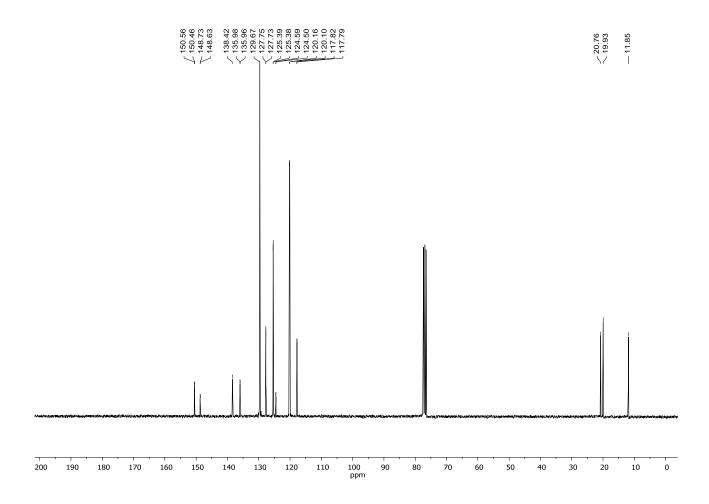
3,5-Dimethylphenyl diphenyl phosphate (1j). (¹³C NMR 75 MHz, CDCl₃)



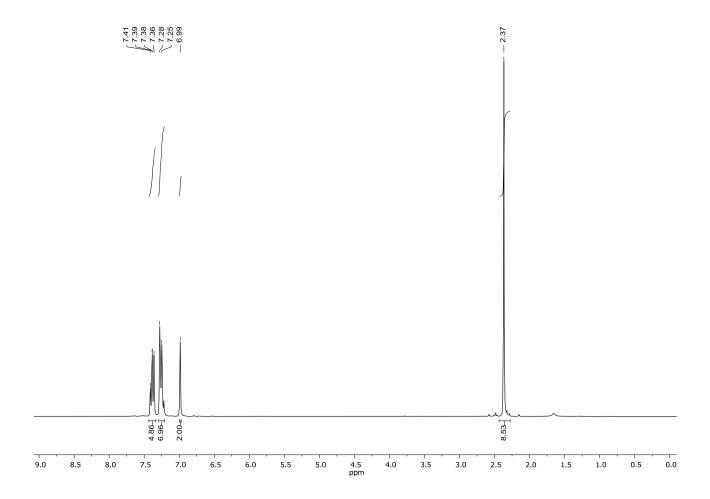
2,3,5-Trimethylphenyl diphenyl phosphate (1k). (1 H NMR 300 MHz, CDCl $_{3}$)



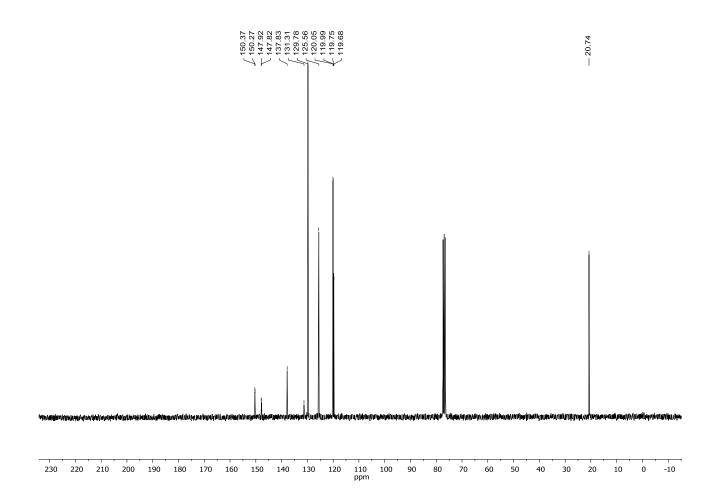
2,3,5-Trimethylphenyl diphenyl phosphate (1k). (13C NMR 75 MHz, CDCl₃)



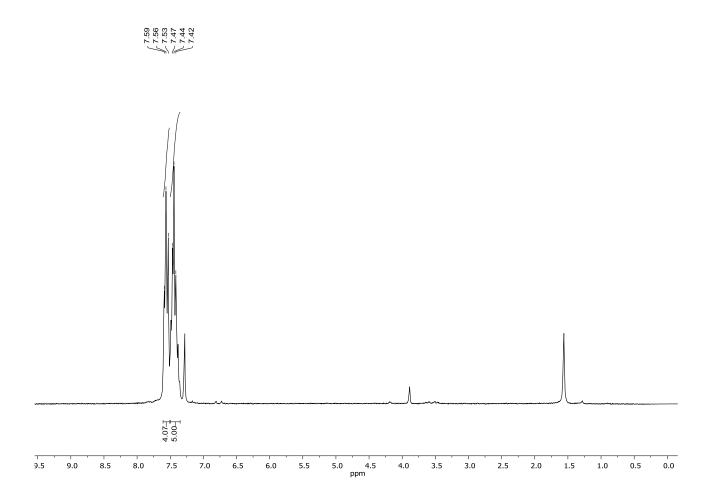
3,5-Dimethyl-4-chlorophenyl diphenyl phosphate (11). (${}^{1}H$ NMR 300 Hz, CDCl₃)



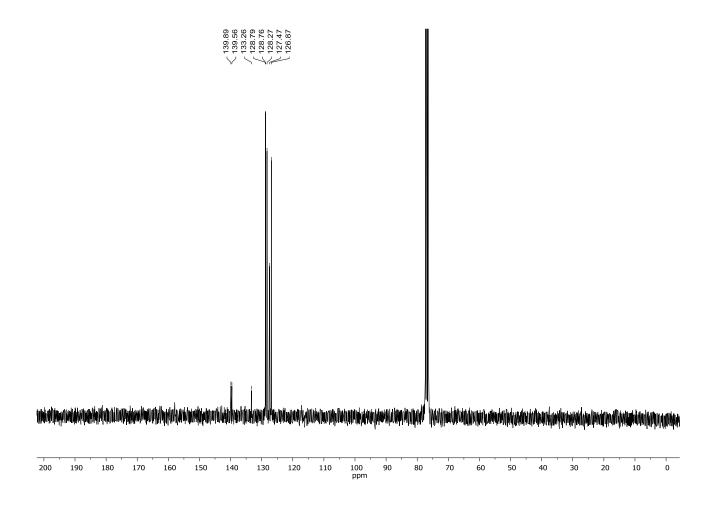
3,5-Dimethyl-4-chlorophenyl diphenyl phosphate (1l). (¹³C NMR 75 Hz, CDCl₃)




4-Chlorobiphenyl (**2a,** ¹H NMR, 300 MHz, CDCl₃)



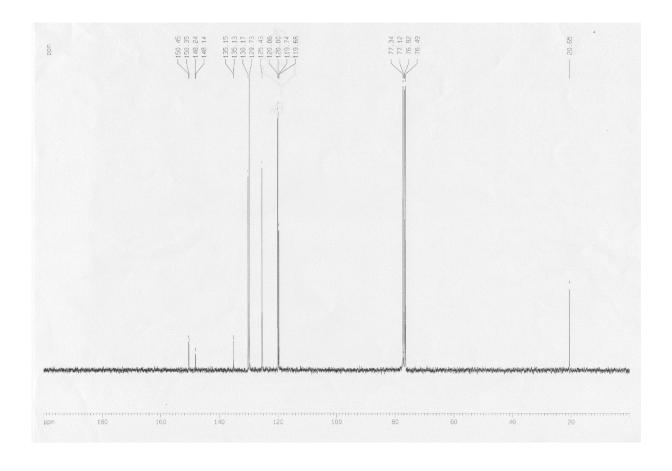
4-Chlorobiphenyl (2a, ¹³C NMR, 75 MHz, CDCl₃)



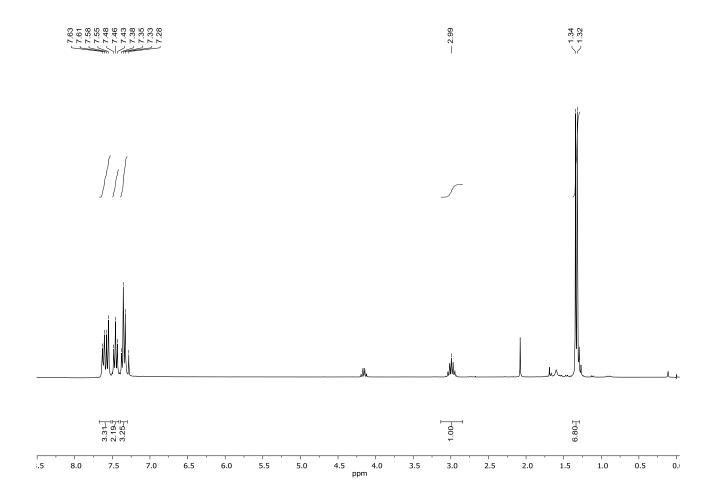
4-Methylbiphenyl (**2c,** ¹H NMR, 300 MHz, CDCl₃)



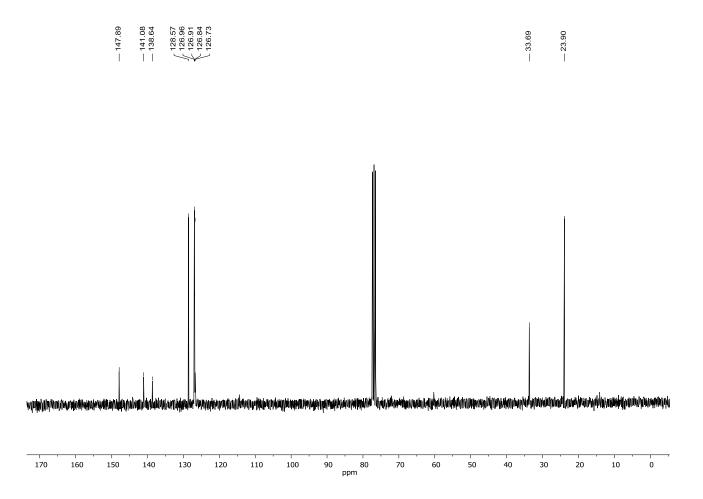
4-Methylbiphenyl (**2c,** ¹³C NMR, 75 MHz, CDCl₃)



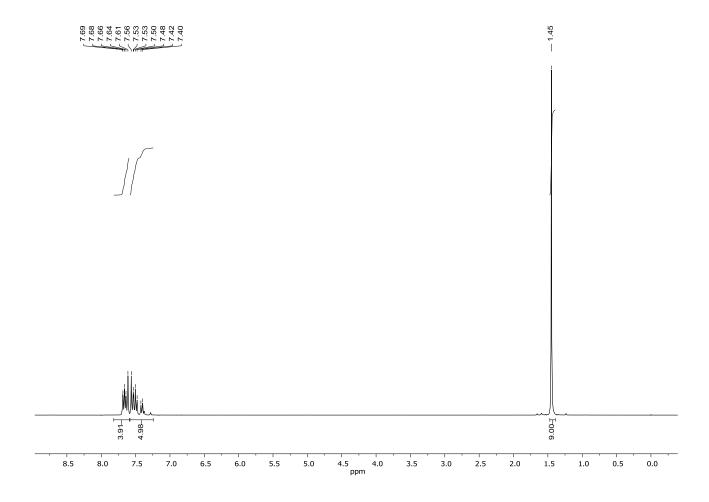
4-Isopropylbiphenyl (**2d**, ¹H NMR, 300 MHz, CDCl₃)



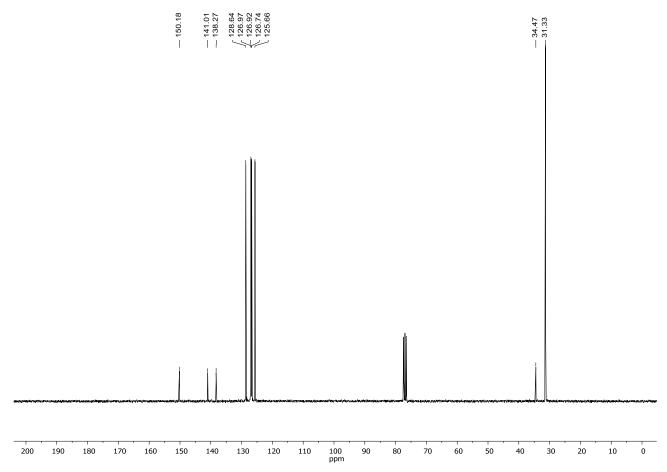
4-Isopropylbiphenyl (**2d**, ¹³C NMR, 75 MHz, CDCl₃)



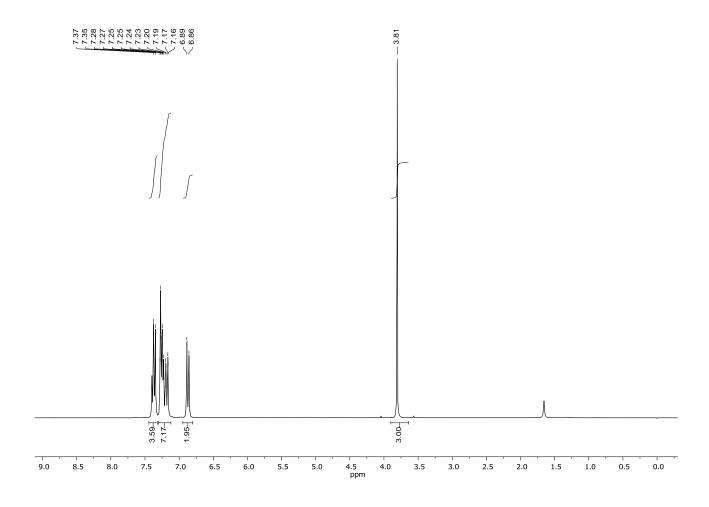
4-*tert***Butylbiphenyl** (**2e**, ¹H NMR, 300 MHz, CDCl₃).



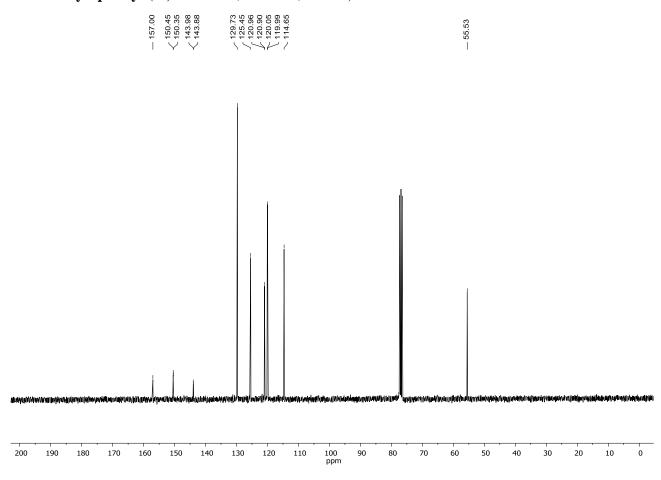
4-*tert***Butylbiphenyl** (**2e,** ¹³C NMR, 75 MHz, CDCl₃).



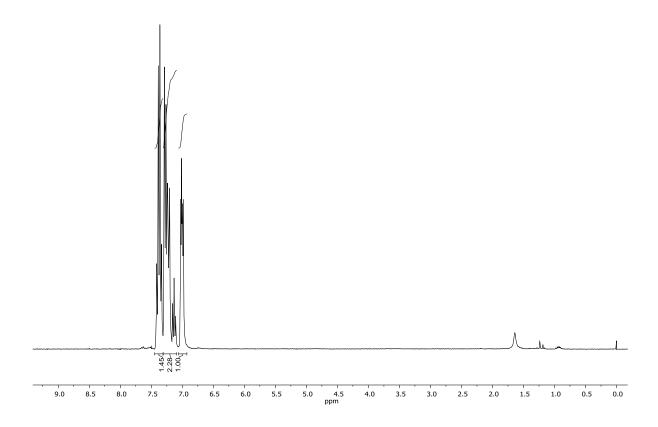
4-Methoxybiphenyl (**2f,** ¹H NMR, 300 MHz, CDCl₃).

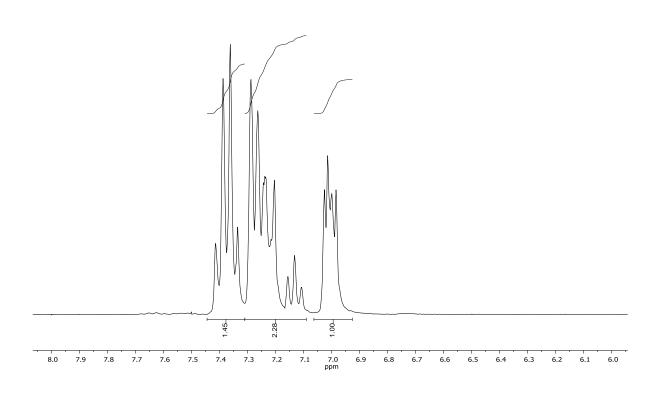


4-Methoxybiphenyl (**2f**, ¹³C NMR, 75 MHz, CDCl₃).

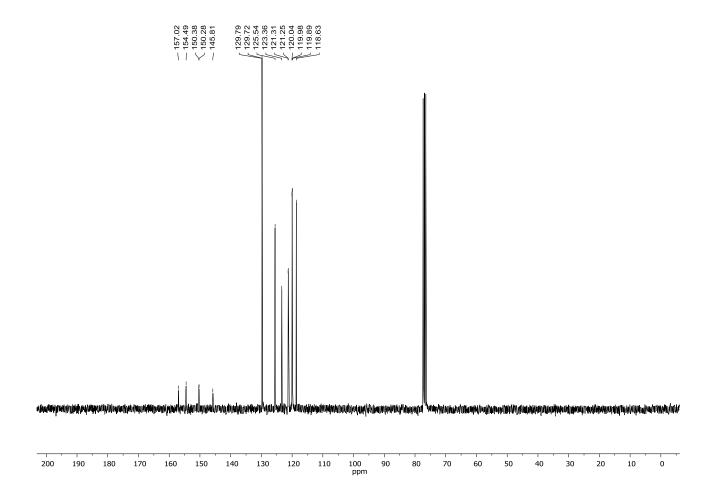


4-Phenoxybiphenyl (**2g,** ¹H NMR, 300 MHz, CDCl₃).

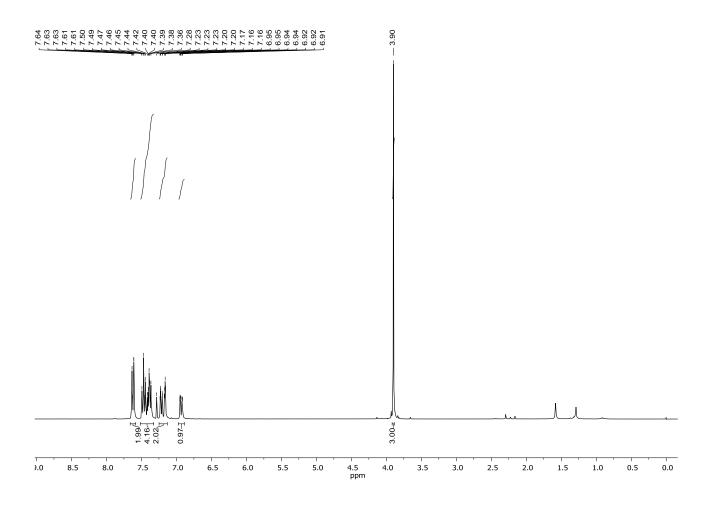




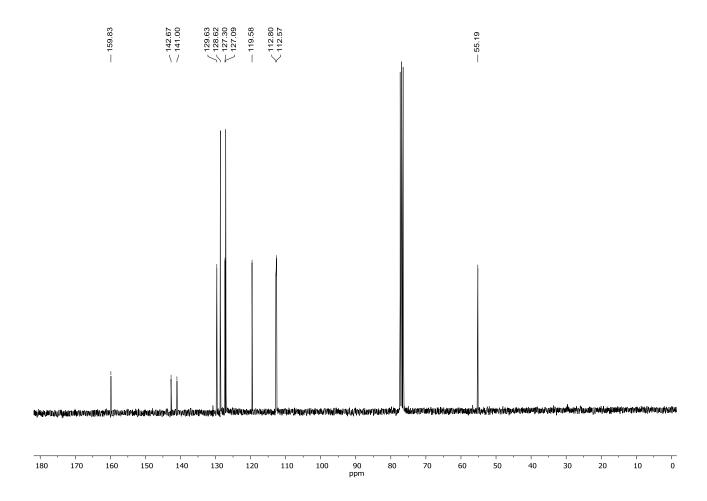
4-Phenoxybiphenyl (**2g**, ¹³C NMR, 75 MHz, CDCl₃).



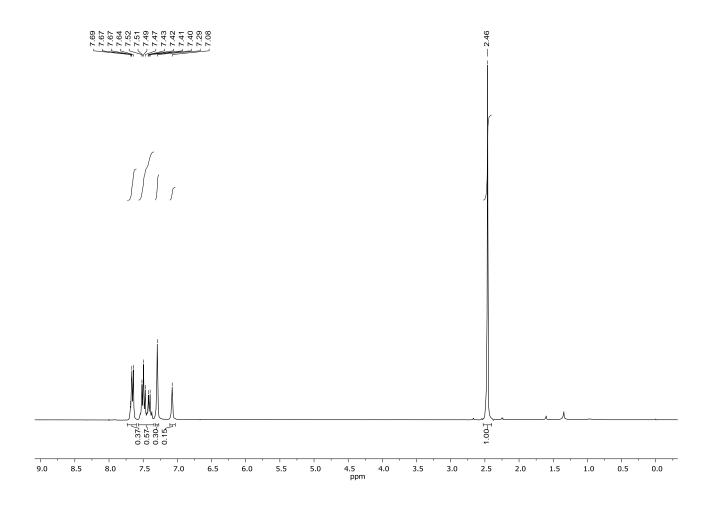
3-Methoxybiphenyl (**2i,** ¹H NMR, 300 MHz, CDCl₃).



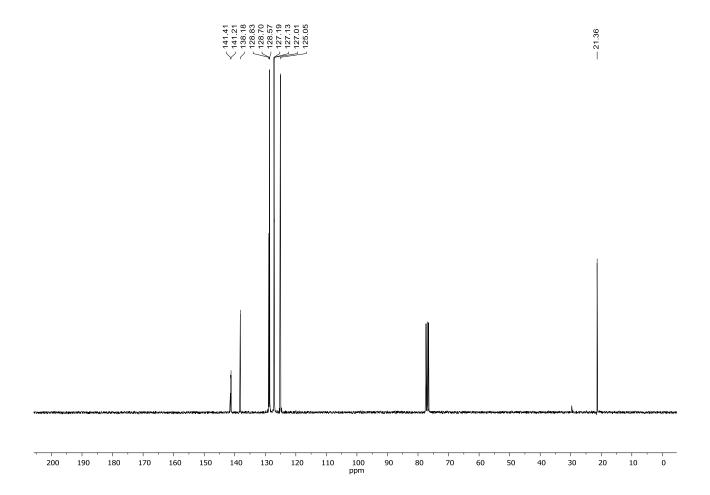
3-Methoxybiphenyl (**2i,** ¹³C NMR, 75 MHz, CDCl₃).



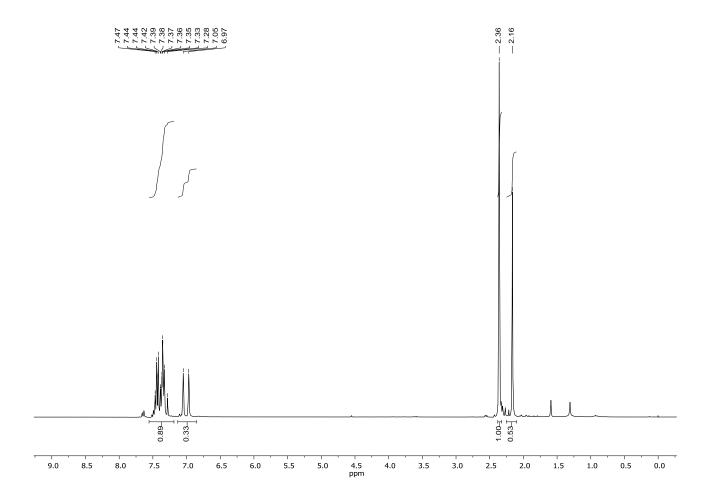
3,5-Dimethylbiphenyl (**2j,** ¹H NMR, 300 MHz, CDCl₃).



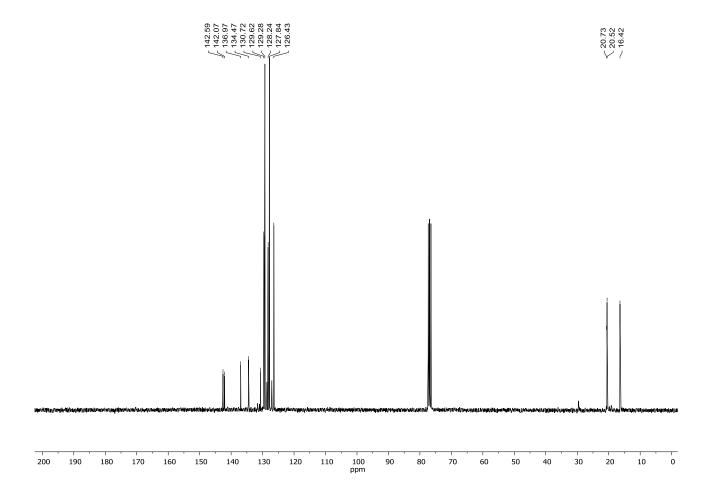
3,5-Dimethylbiphenyl (**2j**, ¹³C NMR, 75 MHz, CDCl₃).



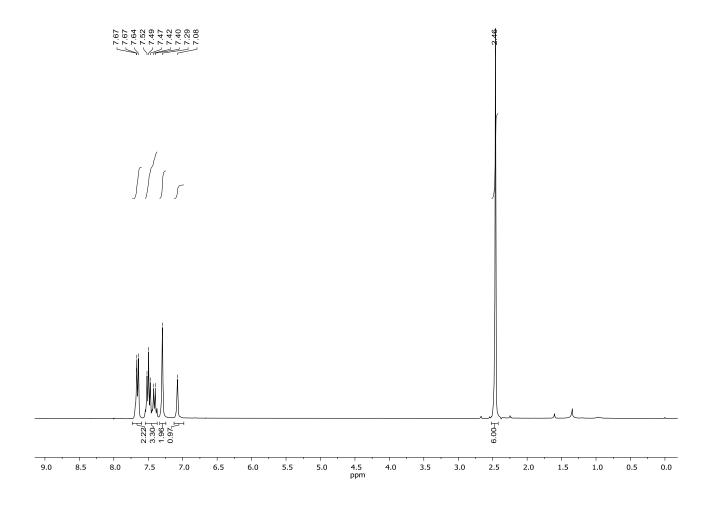
2,3,5-Trimethylbiphenyl (**2k,** ¹H NMR, 300 MHz, CDCl₃).



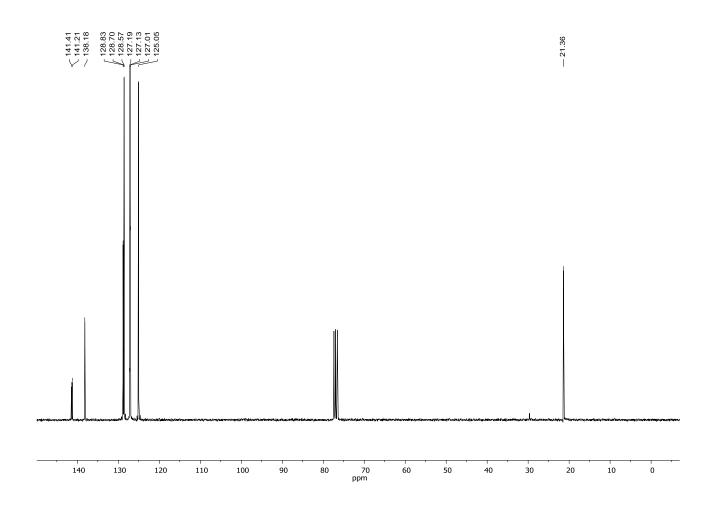
2,3,5-Trimethylbiphenyl (**2k**, ¹³C NMR, 75 MHz, CDCl₃).



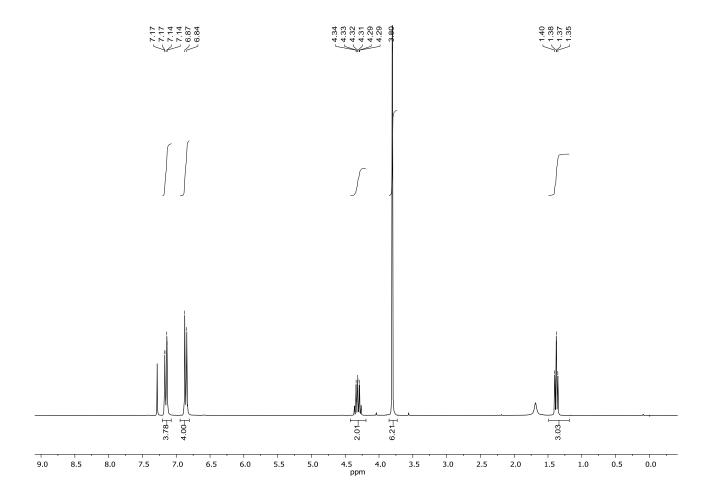
3,5-Dimethyl-4-chlorobiphenyl (**2l,** ¹H NMR, 300 MHz, CDCl₃).



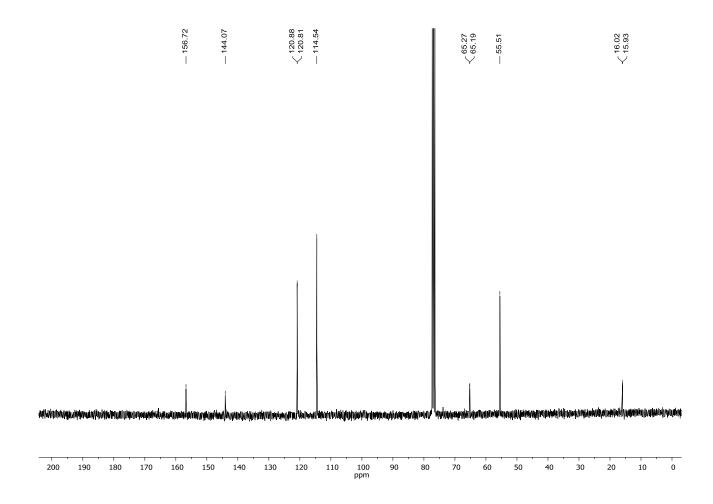
3,5-Dimethyl-4-chlorobiphenyl (**2l,** ¹³C NMR, 75 MHz, CDCl₃).



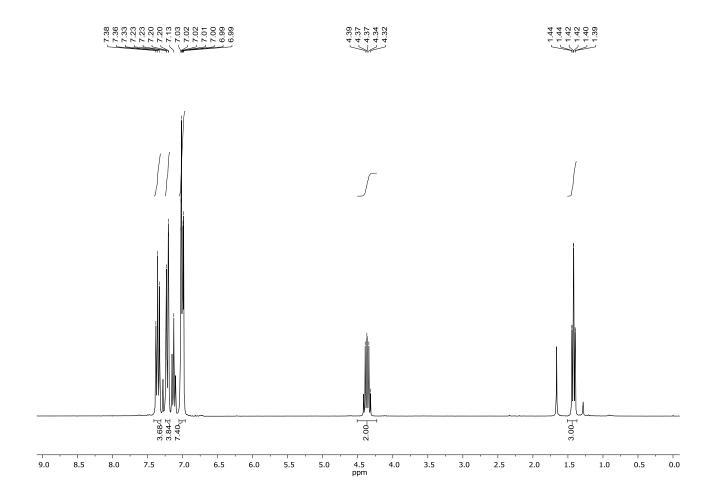
Ethyl bis(4-methoxyphenyl)phosphate (3a, ¹H NMR, 300 MHz, CDCl₃).



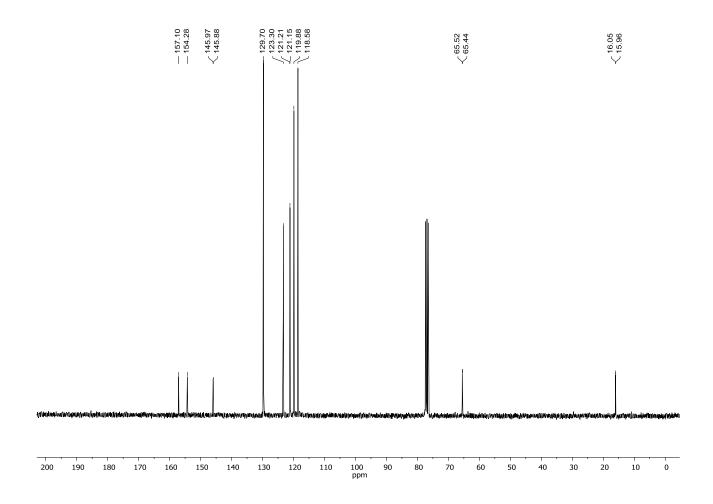
Ethyl bis(4-methoxyphenyl)phosphate (3a, ¹C NMR, 75 MHz, CDCl₃).



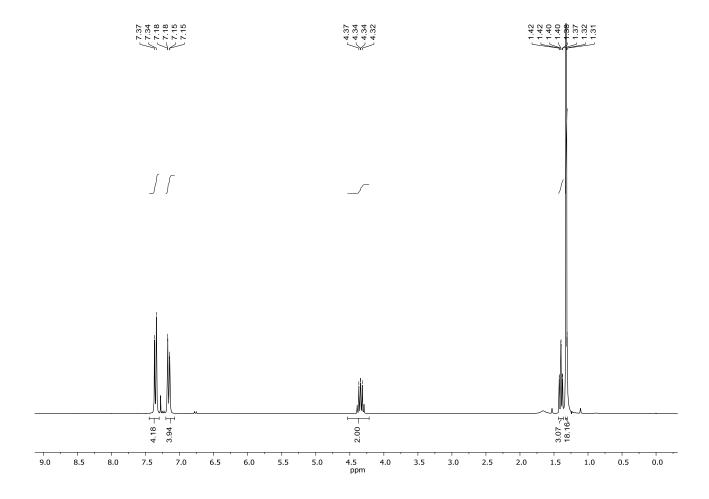
Ethyl bis(4-phenoxyphenyl)phosphate (3b, ¹H NMR, 300 MHz, CDCl₃).



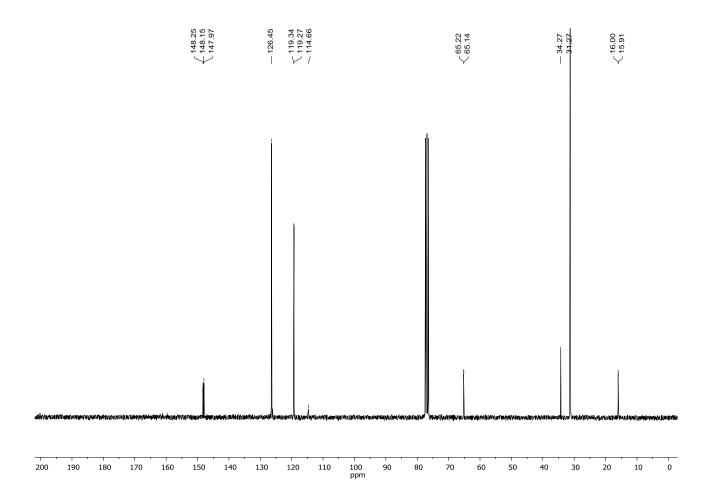
Ethyl bis(4-phenoxyphenyl)phosphate (3b, ¹³C NMR, 75 MHz, CDCl₃).



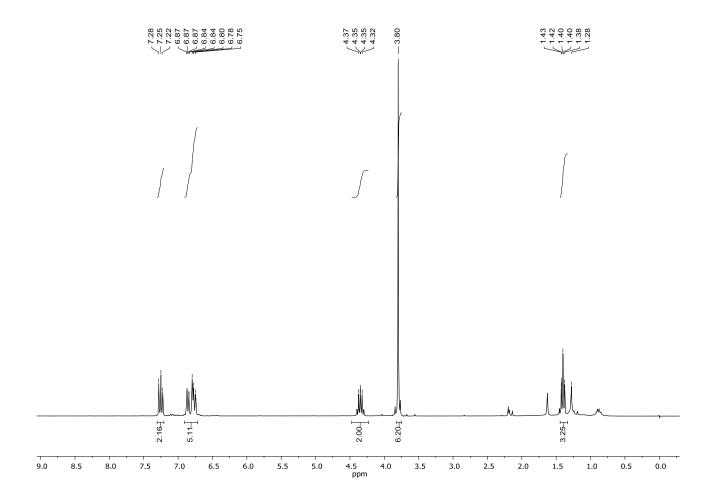
Ethyl bis(4-tertbutylphenyl)phosphate (3c, ¹H NMR, 300 MHz, CDCl₃).



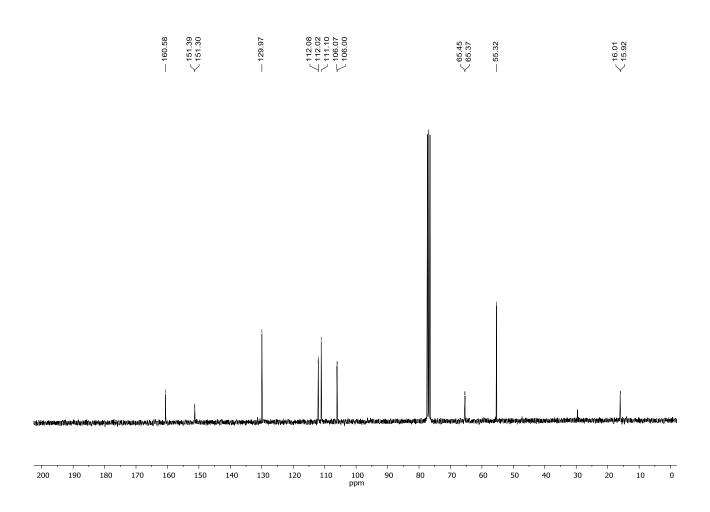
Ethyl bis(4-tertbutylphenyl)phosphate (3c, ¹³C NMR, 75 MHz, CDCl₃).



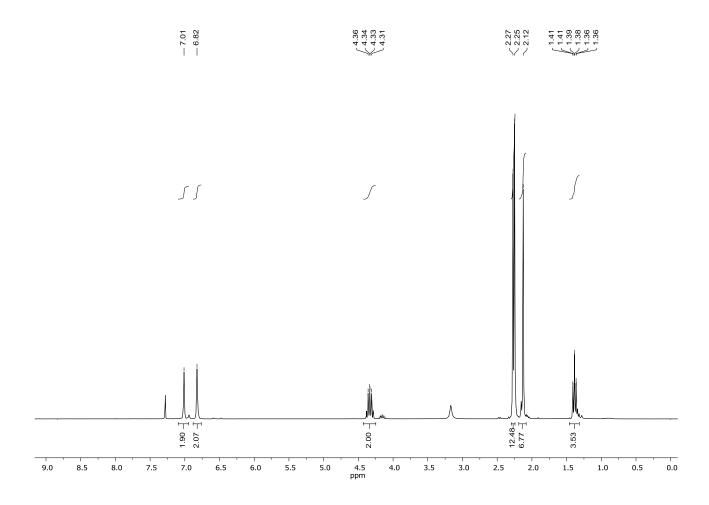
Ethyl bis(3-methoxyphenyl)phosphate (3d, ¹H NMR, 300 MHz, CDCl₃).



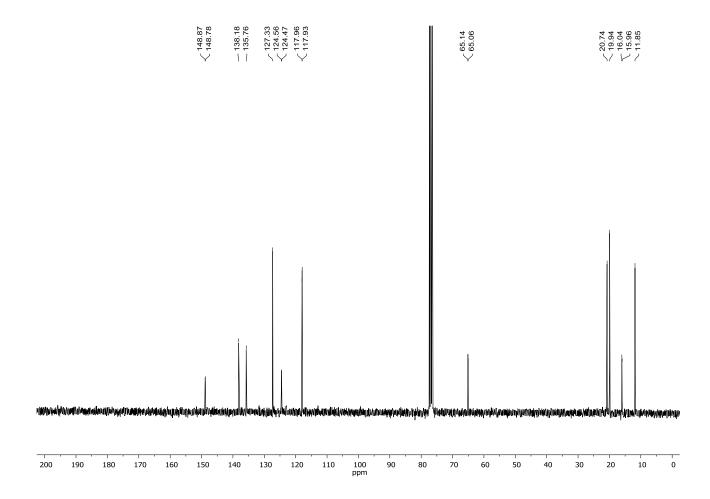
Ethyl bis(3-methoxyphenyl)phosphate (3d, ¹³C NMR, 75 MHz, CDCl₃).



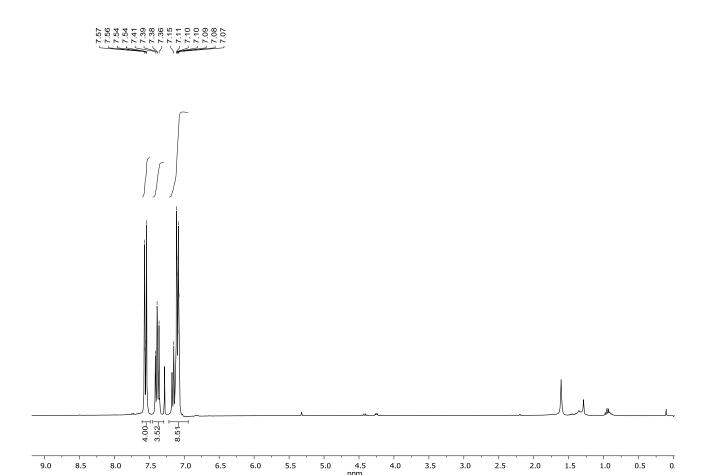
Ethyl bis-(2,4,6-trimethylphenyl)phosphate (3e, ¹H NMR, 300 MHz, CDCl₃).



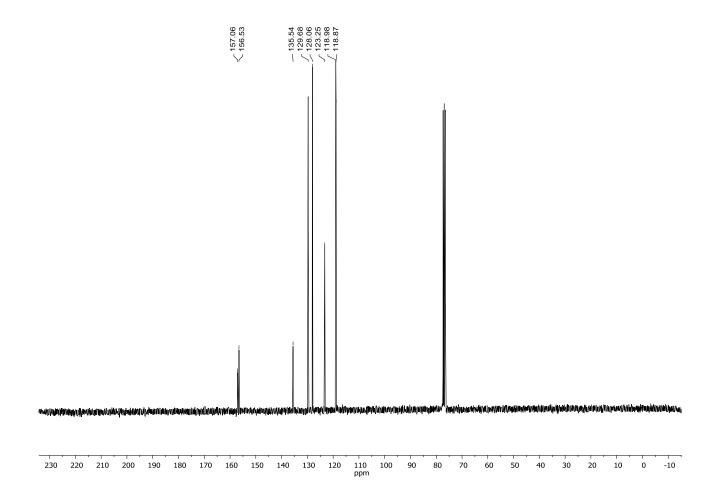
Ethyl bis-(2,4,6-trimethylphenyl)phosphate (3e, ¹³C NMR, 75 MHz, CDCl₃).



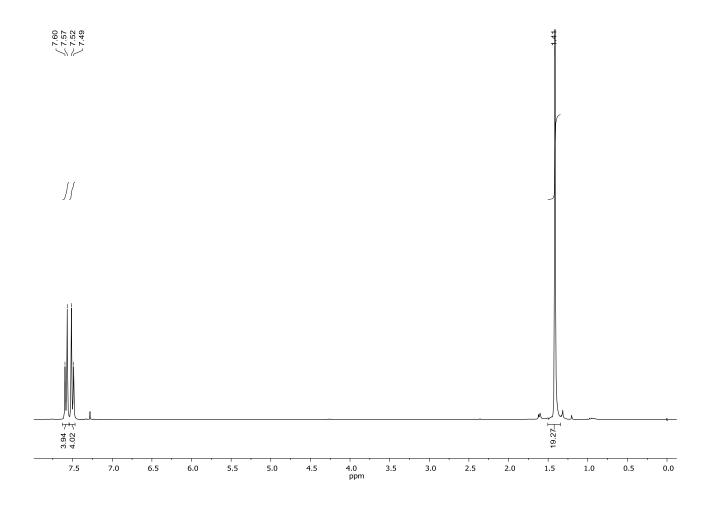
4,4'-Diphenoxybiphenyl (**4b,** ¹H NMR, 300 MHz, CDCl₃).



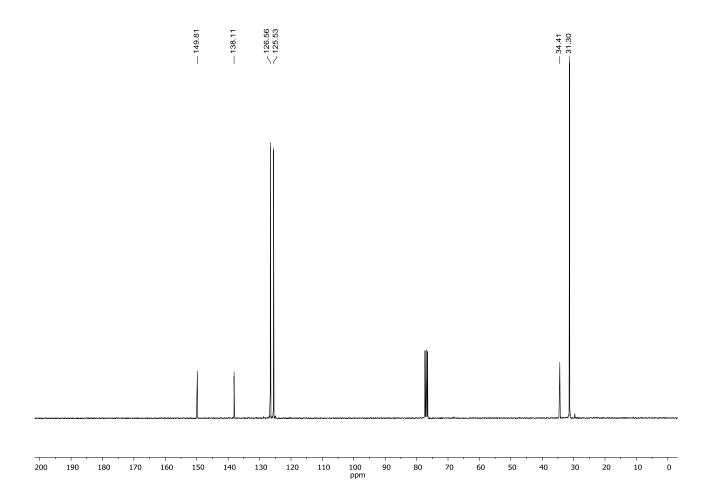
4,4'-Diphenoxybiphenyl (**4b,** ¹³C NMR, 75 MHz, CDCl₃).



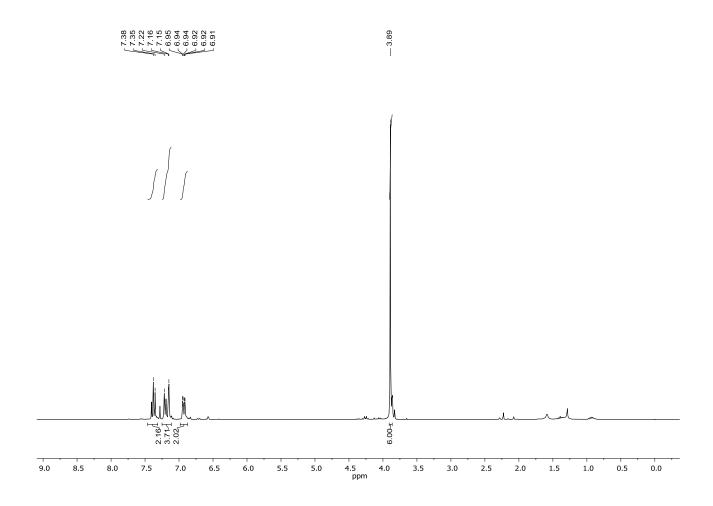
4,4'-Ditertbutyl-biphenyl (**4c,** ¹H NMR, 300 MHz, CDCl₃).



4,4'-Ditertbutyl-biphenyl (4c, ¹³C NMR, 75 MHz, CDCl₃).



3,3'-Dimethoxybiphenyl (**4d,** ¹H NMR, 300 MHz, CDCl₃).



3,3'-Dimethoxybiphenyl (**4d,** ¹³C NMR, 75 MHz, CDCl₃).

